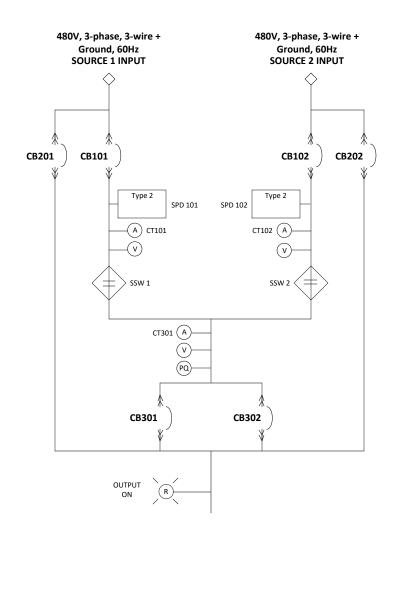
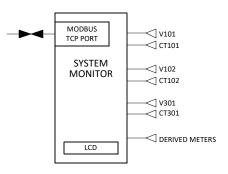
## Series 70 eSTS

250A, 2-source, 3-pole, 3-wire, 65kA, SMR

CIRCU	CIRCUIT BREAKER DATA										
REF NO	RATING	FAULT RATING	ТҮРЕ	MOUNTING	AUXILIARY CONTACTS	SHUNT TRIPS	MFG	BREAKER SERIES			
CB101 CB201 CB102 CB202	250AF	65kA @ 480VAC (per UL ratings)	Molded Case Switch 3-pole	Plug-in	Yes Internal Use Only	No	ABB	Tmax XT4			
CB301 CB302	250AF	65kA @ 480VAC (per UL ratings)	Molded Case Switch 3-pole	Plug-in	Yes Internal Use Only	No	ABB	Tmax XT4			

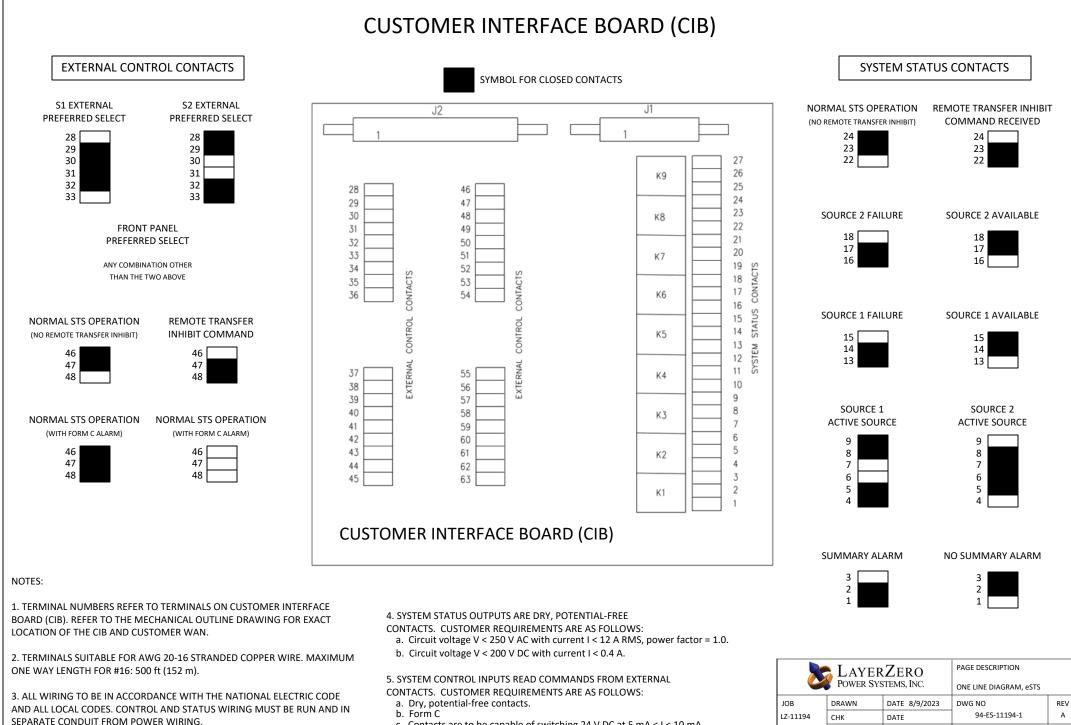




## NOTE:

REFER TO THE MECHANICAL OUTLINE DRAWING FOR INFORMATION ON THE CUSTOMER CONNECTION TERMINALS.

LEGEND									
A cu	RRENT METERING POINT								
v vo	OLTAGE METERING POINT								
PQ PO	PQ POWER QUALITY METERING POINT								
	LAYER	PAGE DESCRIPTION							
	POWER SYS	STEMS, INC.	ONE LINE DIAGRAM, eSTS						
JOB	DRAWN	DATE 8/9/2023	DWG NO	REV					
LZ-11194	СНК	DATE	94-ES-11194-1	A					
	APPR DATE		SHEET 1 OF 2						



c. Contacts are to be capable of switching 24 V DC at 5 mA < I < 10 mA.

APPR

DATE

SHEET 2 OF 2