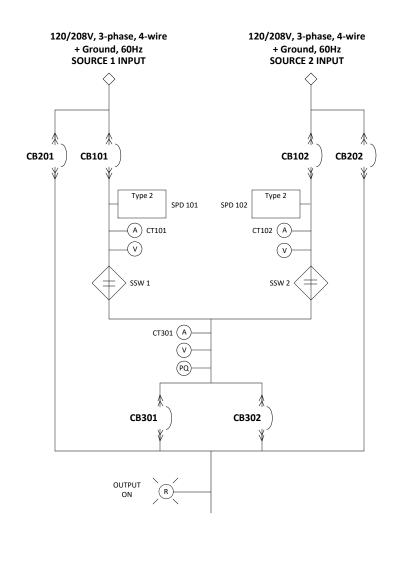
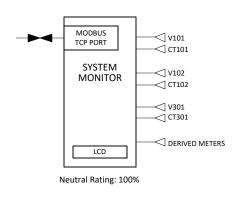
## Series 70 eSTS

400A, 2-source, 4-pole, 4-wire, 65kA, SMR

CIRCU	CIRCUIT BREAKER DATA											
REF NO	RATING	FAULT RATING	ТҮРЕ	MOUNTING	AUXILIARY CONTACTS	SHUNT TRIPS	MFG	BREAKER SERIES				
CB101 CB201 CB102 CB202	400AF	65kA @ 240VAC (per UL ratings)	Molded Case Switch 4-pole	Plug-in	Yes Internal Use Only	No	ABB	Tmax T5				
CB301 CB302	400AF	65kA @ 240VAC (per UL ratings)	Molded Case Switch 4-pole	Plug-in	Yes Internal Use Only	No	ABB	Tmax T5				

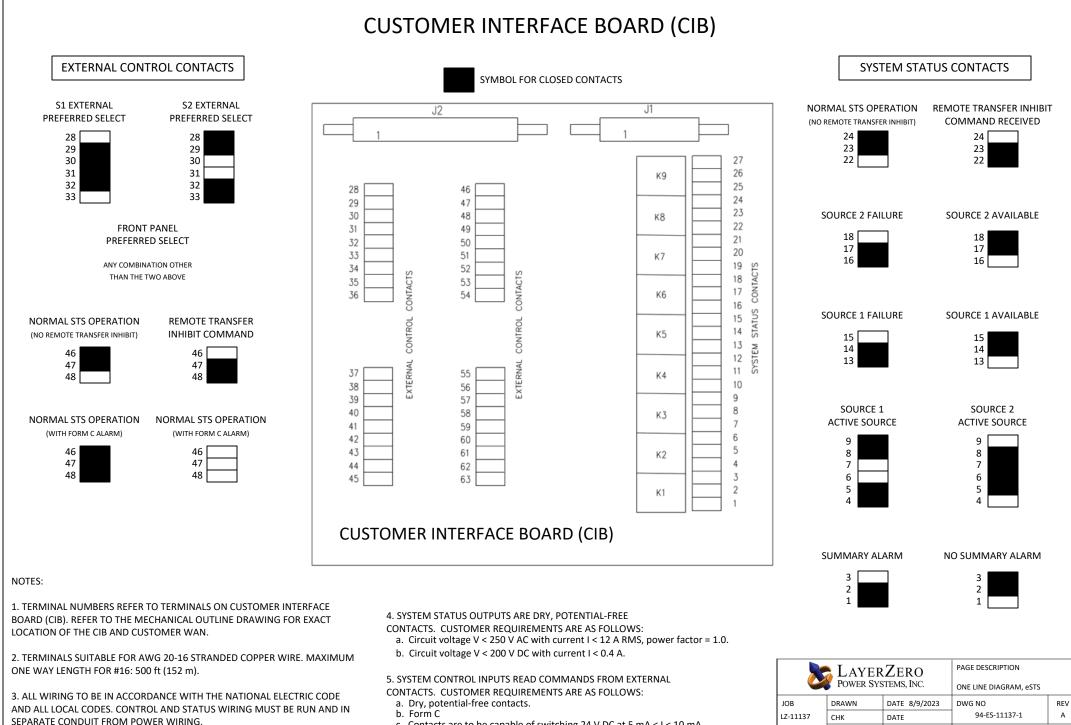




## NOTE:

REFER TO THE MECHANICAL OUTLINE DRAWING FOR INFORMATION ON THE CUSTOMER CONNECTION TERMINALS.

LEGEND										
A cu	RRENT METERING POINT									
V vc	LTAGE METERING POINT									
PQ PO	D POWER QUALITY METERING POINT									
	💄 Layef	PAGE DESCRIPTION								
	POWER SYS	ONE LINE DIAGRAM, eSTS								
JOB	DRAWN	DATE 8/9/2023	DWG NO	REV						
LZ-11137	СНК	DATE	94-ES-11137-1	Α						
	APPR	DATE	SHEET 1 OF 2							



c. Contacts are to be capable of switching 24 V DC at 5 mA < I < 10 mA.

APPR

DATE

SHEET 2 OF 2