

The Foundation Layer

Series 70 ePODs: Type-X PDU 400-500 kVa 480 V 120/208 V w/ SafePanel Subfeeds

Power Distribution Unit → Transformer → Subfeed Distribution

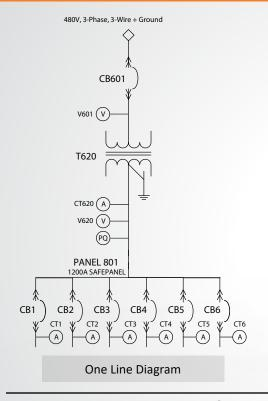


Product Brochure

The LayerZero ePODs: Type-X PDU Maximizes Operator Safety

ePODs Type-X Is Inspired by NFPA-70E

The Series 70 ePODs: Type-X is a Power Distribution Unit for critical industries. It features an NFPA 70E friendly design, sectionalized layout, and the IP-20 rated Finger-Safe SafePanel, to help protect operators and ensure safe operation. With an emphasis on reliability, safety, power quality monitoring, and connectivity, the Series 70 ePODs: Type-X provides high-reliability power distribution. The Series 70 ePODs: Type-X is designed to be easy to work with, to minimize risk during installation, ideal for growing or constantly changing environments.







Reliability



Silver Plated Terminals: Silver Has Excellent Conductivity To Provide Superior Electrical Performance and Reliability



Convection Cooling: Natural Convection-Cooled Heat Dissipation System is Maintenance-Free



Machined Hardware: Machined Cap Screws and **Engineered Disc Springs** Maintain Constant Torque Throughout Product Life



Isolation: Vibro-Elastic Pads to Absorb Vibrations from the Transformer



Serialized Critical Board Tracking: Critical Boards Are Serialized And Cataloged in an Active **Database For Traceability**

Safety



INSIGHT IR® Cameras: Built-in Infrared Cameras to Continuously Scan Bolted Connections For Irregular Rises In Temperature



Sectionalized Components: Isolated Sections That Can Be Safely De-Energized For Performing Maintenance



Polycarbonate Windows: Allows Critical Board LEDs To Be Helps Keep Wires Organized Viewed With The Dead-Front Door Closed



Guided Wireways:



Dead Front Hinged Doors: Barrier To Provide A Safe Working Area With No Exposed Live Parts



SafePanel® Distribution: IP-20 Rated Finger-Safe Panel Board with No Exposure to **Exposed Live Parts**

Connectivity

Ethernet Connectivity:

Secure VPN Router Connects To Network For Advanced Remote **Monitoring Capabilities**

Modbus/TCP:

Open Connectivity to Existing **Monitoring Systems Without Proprietary Limitations**

NTP Time Clock

Synchronization: Facilitates Timeline-Based Logging For Post-Event Reconstruction

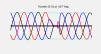
SNMP Connectivity:

Permits Remote Management Via Simple Network **Management Protocol**

Dry Contacts:

Access Alarms Data with Dry **Contacts Connections**

Power Quality Monitoring



Real-Time Waveform Capture: Automatically Captures A Picture Of The Power Six-Cycles Before and After Every Event



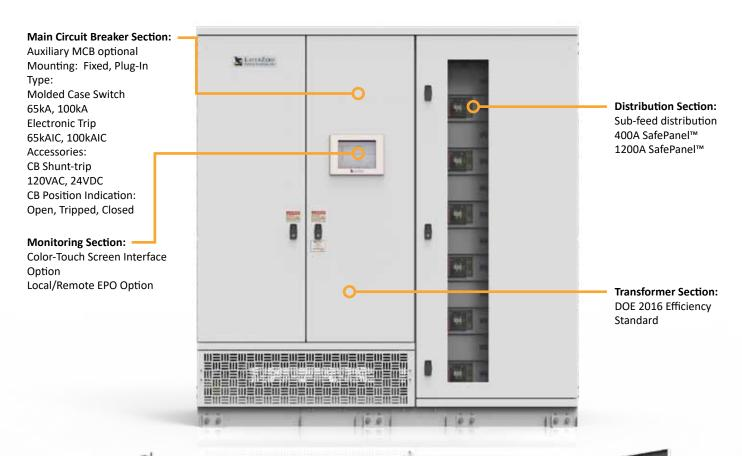
ITIC Plotting: Generate ITIC Plots To **Determine if Connected** Equipment Was Affected by **Power Quality Events**



Local Touch-Screen Interface: Password-Protected Color Touch-Screen GUI For Local STS Setup/Operation/ Administration



Equipment Layout








Reliability Features

Silver Plated Terminals

LayerZero utilizes silver plating on all input terminals to be able to provide the highest performance. Silver has high conductivity and low resistance - which makes for a great contact.



Silver-Plated Customer Connections

Machined Hardware

Our bolted connections utilize machined cap screws and engineered disc springs. The result is a flat pressure vs deflection profile to ensure that all bolted connections maintain constant torque through the life of the product.

These technologies have been well tested in disparate environments of wide temperature ranges to help ensure that, once connections have been tightened, they stay that way.




Machined Cap Screws and Engineered Disc Springs Utilized in LayerZero Power Systems Products

Convection Cooling

To address the issues associated with heat dissipation, LayerZero has developed a natural convection cooled heat dissipation system that is maintenance-free.

The advantages of this architecture include:

- No nuisance alarms
- No filters to replace
- No fuses to replace
- Fuseless power train
- Fuseless control power architecture



Convection Cooling in a LayerZero ePODs Type-X PDU



Reliability Features

Serialized Circuit Boards

We serialize and track all critical circuit boards and memory cards through our eBOSS portal, which allows customers to reference which components their machines are made from, who tested the components, as well as the ability to view notes generated from testing.

Serialized components offer the ability to drill-down on prospective component failure utilizing predictive modeling techniques, so if part fails, the instance can be cross-referenced with similar parts.

This preventative maintenance helps ensure maximum uptime.



All circuit breakers in LayerZero products are serialized and tracked in an active database

Vibration Isolation Damper Mounts

Transformers in the Series 70: ePODs Type-X Power Distribution
Unit are equipped with vibration isolation damper mounts, helping
to reduce the amount of vibration and noise that originates from
transformers, ultimately leading to a higher reliability of electrical and
mechanical connections over the life of the product.



Vibration Isolation Damper Mounts in an ePODs: Type-X PDU



Ease of Maintenance

Scan Bolted Connections with Dead-Front Doors Closed

Strategically positioned IR-scan portholes to enable safe thermal scanning of all bolted connections with the deadfront closed, without exposing the operator to power circuit voltage.

The IR window swivels upward and unlocks with key-hole access to reveal a mesh, allowing the operator to point-and-shoot thermal cameras to obtain accurate readings. LayerZero provides documentation for proper thermal scanning procedures.



INSIGHT IR® Portholes allow operators to safety scan bolted connections without opening the dead front doors

De-Energizable Monitoring Section

To help make maintenance easier and safer, the ePODs: Type-X is equipped with fuses. The fuses allow the LayerZero DPQM Panel Board Monitor to be safely replaced or upgraded.



A sectionalized design allows operators to de-energize the monitoring section for maintenance

View Status LEDs and Distribution CB Positions With Dead-Front Doors Closed

Our Series 70 product line was inspired by NFPA-70E, to help data centers drastically reduce the risks of their energy distribution systems.

Operators can view the status of diagnostic LEDs without exposure to the energized power electronics section. In addition, SafePanel circuit breaker positions can be viewed with the dead-front door closed.



The polycarbonate window in the subfeed distribution section.



Safety Features

The LayerZero 1200 A Finger-Safe SafePanel™

The LayerZero 1200 A SafePanel™ Panel Board is a finger safe panel board with no exposed live parts.

The 1200 A SafePanel™ optionally includes shrouds, covering unused spaces, maximizing operator safety.





Power Quality Monitoring



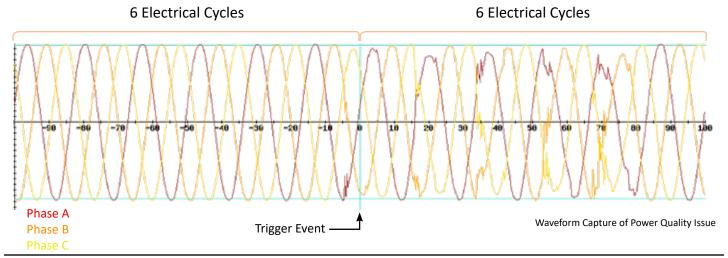
The Series 70 ePODs: Type-X is equipped with LayerZero DPQM (Distribution Power Quality Monitoring), an all encompassing monitoring system with local and remote communications options.

From basic monitoring & alarm reporting, to advanced power quality monitoring functionality, LayerZero DPQM provides a widerange of options to help you be aware, be vigilant, be proactive in your quest to create a safe, stable and reliable operation.



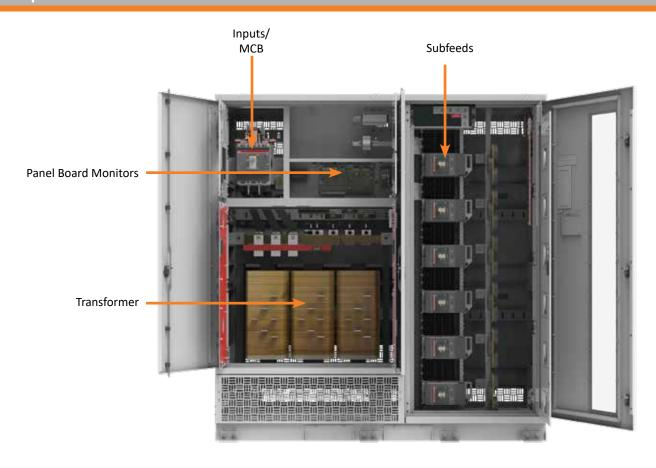
LayerZero DPQM Provides Answers

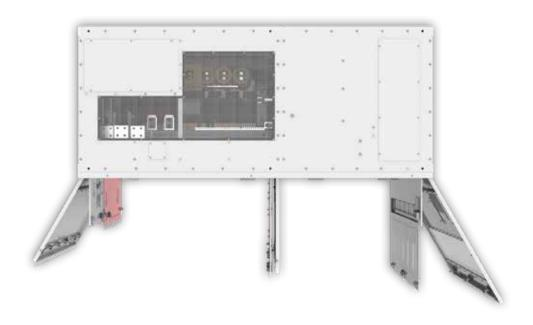
LayerZero DPQM provides timestamped pictures of waveforms before and after events, providing information that enables facilities to go back in time to methodically identify and correct the root causes of events. LayerZero actively captures power quality information at the STS, PDU, and RPP - permitting thorough post-event analysis.





Specifications





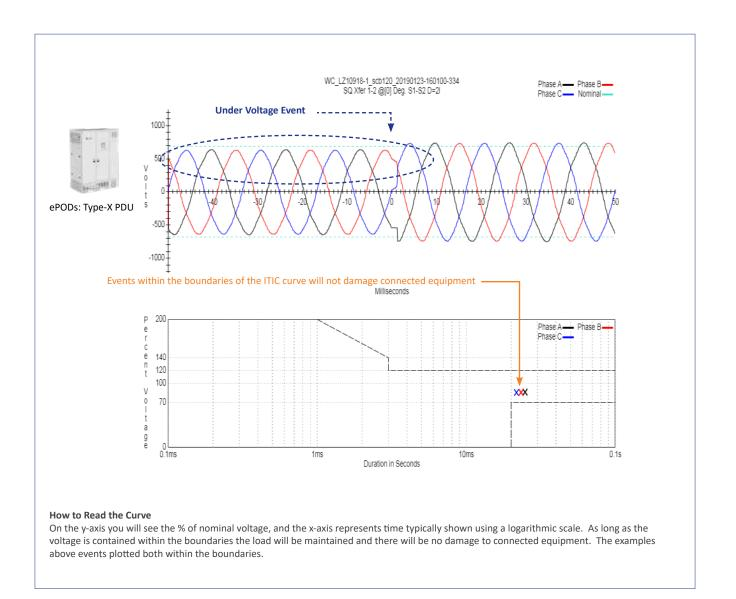
Generate Easy-To-Understand Power Quality Reports with ITIC Plotting

All LayerZero products break down power sources into samples for power quality analysis. This data is remotely accessible by connecting to the units via web browser.

The following "voltage sag" factory test was performed on a LayerZero Series 70 ePODs: Type-X PDU. Each phase is represented by a colored line, plotting the voltage over a period of time.

In the example below, the voltage of all three phases dropped below the user-defined setpoint, which triggered an undervoltage event, an automatic waveform capture, and an ITIC plot of the event.

On LayerZero PDUs and RPPs, waveforms and ITIC plots are generated for every phase, on every circuit, for every event.





Technical Specifications



LayerZero DPQM Parameters		Mains	Subfeeds or Branch Circuits
	Volts (L-L) Phase A/B/C (volts RMS)	/	
Voltage Monitor	Volts (L-N) Phase A/B/C (volts RMS)	/	
	Phase Rotation	/	
	CT Reversed Phase A/B/C/N	/	/
Current Monitor	Current Phase A/B/C/N (amperes RMS)	/	✓
	Frequency (hertz)	/	
	Real Power (kilowatts)	/	/
	Apparent Power (kilovolt-amperes)	/	✓
	Reactive Power (kilovolt-amperes reactive)	/	✓
D	Power Factor	/	✓
Power Monitor	Energy (kilowatt-hours)	/	✓
	Block Demand (kilowatts)	/	✓
	Block Demand Peak (kilowatts)	/	✓
	Rolling Demand (kilowatts)	/	✓
	Rolling Demand Peak (kilowatts)	/	✓
	Percent VTHD (percent)	/	✓
Power Quality	Waveform Capture	/	✓
	Phase - Under Voltage A/B/C (Alarm)	/	
	Phase - Over Voltage A/B/C (Alarm)	/	
	Phase - Low Voltage A/B/C (Warning)	/	
	Phase - High Voltage A/B/C (Warning)	/	
	Phase - Over Current A/B/C (Alarm)	/	✓
Alarms	Phase - High Current A/B/C (Warning)	/	✓
	Under Frequency (Alarm)	/	
	Over Frequency (Alarm)	/	
	High VTHD (Warning)	✓	
	Over VTHD (Alarm)	/	
	Phase Rotation (Alarm)	/	

All product specifications are subject to change without notice.

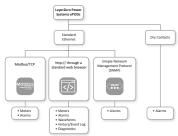


Technical Specifications

Mechanical Characteristics			
Dimensions	Туре-Х		
	88" H x 84" W x 36" D (2235 mm H x 2133 mm W x 914.4 mm D)		
Heat Dissipation	18,800-28,200 BTU/HR - Varies on Transformer Efficiency, Please Contact LayerZero Engineering.		
Weight	1700-3625 lbs (771-1644 kg)- Varies on configuration, Please Contact LayerZero Engineering		
Frame Construction	Welded Frame		
Color	Textured Powder Coat White (RAL 7035), Blue (RAL 5017), Black, Custom		
Seismic Floor Anchors	Optional		
Seismic Floor Stand	Optional		
Sectionalization	Dead Front Doors; Main CB(s); Monitoring; Transformer		
Electrical Characteristics			
Input Voltages	480 V, 3-Phase, 3-Wire + Ground		
Output Voltages	120/208 V, 3-phase, 4-wire + Ground		
Transformer Size	500kVA		
Frequency	60 Hz		
Neutral Rating	100%, 200%		
Distribution	SafePanel® Distribution		
Power Quality Monitoring			
Power Quality Monitoring Technology	LayerZero DPQM (Distribution Power Quality Monitoring)		
Waveform Capture	Local Display, Remote Display via Web Browser		

Operational Characteristics		
Cooling	Convection Cooling	
Cable Access	Top/Bottom	
IR Scan Port Type	InSight IR® Portholes	
Display Type	3.2" LCD with Membrane, 10.5" Color Touch Screen GUI (Optional)	
Connectivity		
Meters	Local Display, Ethernet, Modbus/TCP, http via Web Browser (Non-Proprietary)	
Alarms	Local Display, Ethernet, Modbus/TCP, http via Web Browser (Non-Proprietary)	
Summary Alarm	Dry Contacts	
Waveforms	Local Display, Ethernet, http via Web Browser (Non-Proprietary)	
History/Event Log	Local Display, Ethernet, http via Web Browser (Non-Proprietary)	
Diagnostics	Local Display, Ethernet, http via Web Browser (Non-Proprietary)	
Time Synchronization	Network Time Protocol (NTP)	

St	Standards Conformance: SafePanel Distribution		
UL		ETL Listed to UL 60950	
CS	A	C22.2 No 29-M1989	



All product specifications are subject to change without notice.





Learn more at www.LayerZero.com



LayerZero Power Systems, Inc. 1500 Danner Drive Aurora, OH 44202 U.S.A.

© 2023 LayerZero Power Systems, Inc.