

The Foundation Layer

# Series 70 eRPP-SL1

High-Density Slim Remote Power Panel

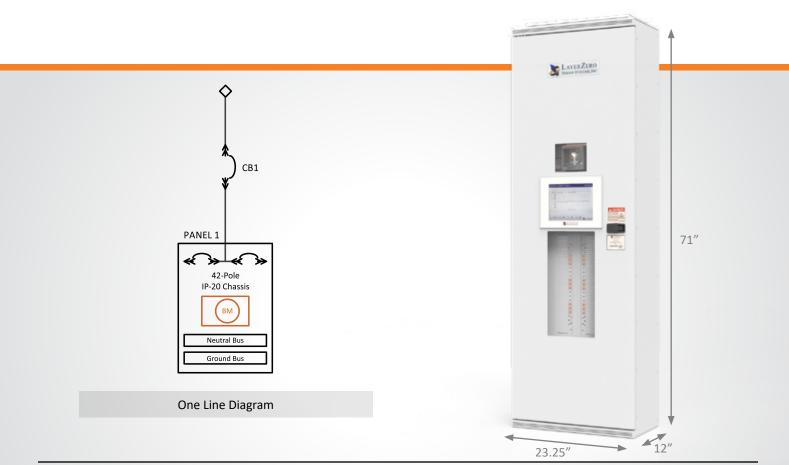


**Product Brochure** 

# eRPP-SL1 Facilitates High-Density Distribution While Maximizing Operator Safety

#### Make The Most of Available Data Center Space

The Series 70: eRPP-SL1 maximizes the utilization of available critical space while working to keep facilities operator safe. The LayerZero Power Systems eRPP-SL1 maximizes safety, with the finger-safe SafePanel® panel board, and no exposed live parts. eRPP-SL1 includes LayerZero DPQM, with advanced power quality monitoring capabilities, including real-time waveform capture. For applications that require maximization of available critical facility space while maintaining the highest reliability, eRPP-SL1 is an ideal solution.



#### Reliability



**Silver Plated Terminals:** Silver Has Excellent Conductivity To Provide Superior Electrical Performance and Reliability



**Convection Cooling:** Natural Convection-Cooled Heat Dissipation System is Maintenance-Free



Machined Hardware: Machined Cap Screws and **Engineered Disc Springs** Maintain Constant Torque Throughout Product Life



**Selective Trip Coordination:** Main Breaker Will Not Trip In The Event of a Downstream Fault.



Tracking: Critical Boards Are Serialized And Cataloged in an Active **Database For Traceability** 

**Serialized Critical Board** 

#### Safety



**INSIGHT IR® Cameras: Built-in Infrared Cameras to** Continuously Scan Bolted Connections For Irregular Rises In Temperature



**Sectionalized Components:** Separations Between Each Section To Maintain Maximum **Operator Safety** 



**Polycarbonate Windows:** Allows Critical Board LEDs To Be Helps Keep Wires Organized Viewed With The Dead-Front Door Closed



**Guided Wireways:** 



**Dead Front Hinged Doors:** Barrier To Provide A Safe Working Area With No Exposed Live Parts



SafePanel® Distribution: IP-20 Rated Finger-Safe Panel Board with No Exposure to **Exposed Live Parts** 

#### Connectivity

#### **Ethernet Connectivity:**

Secure VPN Router Connects To Network For Advanced Remote **Monitoring Capabilities** 

#### Modbus/TCP:

Open Connectivity to Existing **Monitoring Systems Without Proprietary Limitations** 

#### **NTP Time Clock**

Synchronization: Facilitates Timeline-Based Logging For Post-Event Reconstruction


#### SNMP Connectivity:

Permits Remote Management Via Simple Network Management Protocol

#### **Dry Contacts:**

Access Alarms Data with Dry **Contacts Connections** 

#### **Power Quality Monitoring**



#### **Real-Time Waveform Capture: Automatically Captures A** Picture Of The Power Six-Cycles Before and After Every Event



ITIC Plotting: Generate ITIC Plots To **Determine if Connected** Equipment Was Affected by **Power Quality Events** 



**Optional Local Touch-Screen** 

Password-Protected Color Touch-Screen GUI For Local STS Setup/ Operation/Administration



# **Equipment Layout**






### **Reliability Features**

#### **Selective Trip Coordination**

LayerZero Series 70 eRPP-SL1 Remote Power Panels are selective trip coordinated.

Selective Trip Coordination ensures that the main breaker will remain unaffected by the branch circuit breakers in the event of a downstream fault.



The 42-Circuit Finger-Safe SafePanel® Panel Board



The Fault Current Opens the Solenoid Magnet, Causing The Contacts To Part




Unequal Pressure on Each Side of The Arc Causes the Plasma Wave To Rotate Away From The Contacts



The Plasma Wave is Driven into 12 Evenly Spaced Dividers



The Plasma is Rapidly Cooled



Transient Voltage Attempts To Re-Strike The Arc, But The Plasma Is Again Pushed Into The Dividers



When Sufficiently Cool, Charged Particles Recombine And The Fault Current Is Stopped Quickly & Safely



#### **Ease of Maintenance**

#### **Silver Plating**

LayerZero utilizes silver plating on all bus joints and terminals to be able to provide the highest performance. Silver has high conductivity and low resistance - which makes for a great contact.



Silver-Plated Customer Connections

#### **Machined Hardware**

Our bolted connections utilize machined cap screws and engineered disc springs. The result is a flat pressure vs deflection profile to ensure that all bolted connections maintain constant torque through the life of the product.

These technologies have been well tested in disparate environments of wide temperature ranges to help ensure that, once connections have been tightened, they stay that way.



Machined Cap Screws and Engineered Disc Springs Utilized in LayerZero Power Systems Products

# View Status LEDs and Distribution CB Positions With Dead-Front Doors Closed

The Series 70: eRPP-SL1 is equipped with polycarbonate windows located on the outer door.

Circuit breaker positions can be viewed with the dead-front door closed.



Polycarbonate Windows in the SL1 Power Panel




#### **Safety Features**

#### **Circuit Breaker Shrouds**


LayerZero Series 70 eRPP-SL1 Remote Power Panel provides optional circuit breaker shrouds, designed to eliminate exposure to live parts.

#### **No Exposed Live Parts**

LayerZero's patented Circuit Breaker Shrouds cover exposed wiring, maximizing operator safety.



Wiring Without Shrouds Leaves Wiring Exposed



Circuit Breaker Shrouds Maximize Operator Safety

#### Scan Bolted Connections with Dead-Front Doors Closed

Strategically positioned IR-scan portholes to enable safe thermal scanning of all bolted connections with the deadfront closed, without exposing the operator to power circuit voltage.

The IR window swivels upward and unlocks with key-hole access to reveal a mesh, allowing the operator to point-and-shoot thermal cameras to obtain accurate readings. LayerZero provides documentation for proper thermal scanning procedures.



INSIGHT IR® Porthole on eRPP-SL1



#### **Safety Features**

#### The LayerZero Finger-Safe SafePanel®


The Series 70 eRPP-SL1 features an IP-20, finger-safe panel board, meaning that the opening will not allow ingress of  $\frac{1}{2}$ " (12.5mm) diameter probe, for maximum operator safety.

An arc can form as two live conductors are separated – such as the removal of a circuit breaker from a panel board. The SafePanel design ensures that a potential arc would be contained in the connection well so that even if a branch breaker were to be removed, the arc would be contained in the connection well.

Insulated with the components deeply isolated, removal of the breaker is safe and easy.



Isolated, Non-Conducting Brass Screws



#### **Power Quality Monitoring**



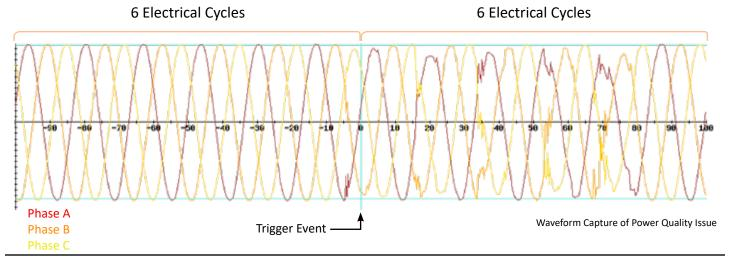
The Series 70 eRPP-SL1 is equipped with LayerZero DPQM (Distribution Power Quality Monitoring), an all encompassing monitoring system with local and remote communications options.

From basic monitoring & alarm reporting, to advanced power quality monitoring functionality, LayerZero DPQM provides a widerange of options to help you be aware, be vigilant, be proactive in your quest to create a safe, stable and reliable operation.



#### **LayerZero DPQM Provides Answers**

LayerZero DPQM provides timestamped pictures of waveforms before and after events, providing information that enables facilities to go back in time to methodically identify and correct the root causes of events. LayerZero actively captures power quality information at the STS, PDU, and RPP - permitting thorough post-event analysis.



Series 70 eRPP-SL2 Slim Power Panel

## **Technical Specifications**



LayerZero DPQM Parameters		Mains	Subfeeds or Branch Circuits
Voltage Monitor	Volts (L-L) Phase A/B/C (volts RMS)	<b>✓</b>	
	Volts (L-N) Phase A/B/C (volts RMS)	<b>✓</b>	
	Phase Rotation	<b>/</b>	
Current Monitor	CT Reversed Phase A/B/C/N	<b>✓</b>	<b>/</b>
	Current Phase A/B/C/N (amperes RMS)	<b>✓</b>	<b>✓</b>
	Frequency (hertz)	<b>✓</b>	
	Real Power (kilowatts)	<b>✓</b>	<b>✓</b>
	Apparent Power (kilovolt-amperes)	<b>✓</b>	<b>/</b>
	Reactive Power (kilovolt-amperes reactive)	<b>✓</b>	<b>✓</b>
Power Monitor	Power Factor	<b>✓</b>	<b>✓</b>
	Energy (kilowatt-hours)	<b>✓</b>	<b>✓</b>
	Block Demand (kilowatts)	<b>✓</b>	<b>✓</b>
	Block Demand Peak (kilowatts)	<b>✓</b>	<b>✓</b>
	Rolling Demand (kilowatts)	<b>✓</b>	<b>✓</b>
	Rolling Demand Peak (kilowatts)	<b>~</b>	<b>✓</b>
	Percent VTHD (percent)	<b>~</b>	<b>/</b>
Power Quality	Waveform Capture	<b>~</b>	<b>/</b>
Alarms	Phase - Under Voltage A/B/C (Alarm)	<b>~</b>	
	Phase - Over Voltage A/B/C (Alarm)	<b>/</b>	
	Phase - Low Voltage A/B/C (Warning)	<b>~</b>	
	Phase - High Voltage A/B/C (Warning)	<b>~</b>	
	Phase - Over Current A/B/C (Alarm)	<b>~</b>	<b>~</b>
	Phase - High Current A/B/C (Warning)	<b>/</b>	<b>~</b>
	Under Frequency (Alarm)	<b>~</b>	
	Over Frequency (Alarm)	<b>~</b>	
	High VTHD (Warning)	<b>~</b>	
	Over VTHD (Alarm)	<b>✓</b>	
	Phase Rotation (Alarm)	<b>✓</b>	

All product specifications are subject to change without notice.

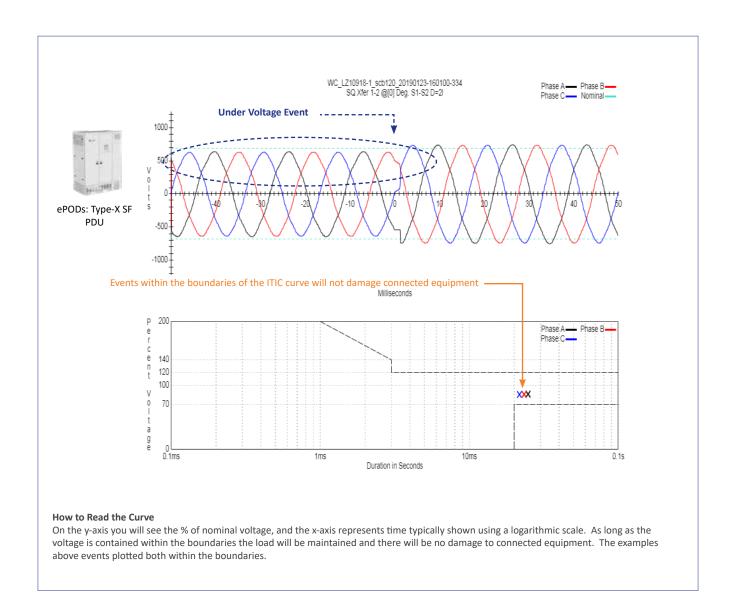


All LayerZero products break down power sources into samples for power quality analysis. This data is remotely accessible by connecting to the units via web browser.

The following "voltage sag" factory test was performed on a LayerZero Series 70 ePODs: Type-X PDU. Each phase is represented by a colored line, plotting the voltage over a period of time.

In the example below, the voltage of all three phases dropped below the user-defined setpoint, which triggered an undervoltage event, an automatic waveform capture, and an ITIC plot of the event.

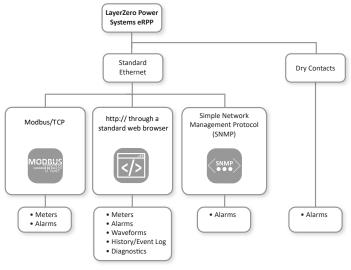
On LayerZero PDUs and RPPs, waveforms and ITIC plots are generated for every phase, on every circuit, for every event.





eRPP-SL1 Models with System Withstand Ratings		
120/208 V, 3-phase, 4-wire + Ground	35 kA	
220/380 V, 3-Phase, 4-Wire + Ground		
230/400 V, 3-Phase, 4-Wire + Ground		
240/415 V, 3-Phase, 4-Wire + Ground	14 kA	
277/480 V, 3-Phase, 4-Wire + Ground		
480 V, 3-Phase, 3-Wire + Ground		

Mechanical Characteristics		
Dimensions	23.25"W x 71"H x 12"D (590.55 mm x 1803.4 mm x 304.8 mm)	
Weight	340 lbs (154 kg)	
Enclosure Mounting	Free-Standing, Wall-Mounted	
Frame Construction	Welded Frame	
Internal Electrical Connections	Flexible Laminated Bus, Silver-Plated Solid Busbar	
Color	Textured Powder Coat White (RAL 7035), Blue (RAL 5017), Black, Custom	
Seismic Floor Anchors	Optional	
Seismic Floor Stand	Optional	
Sectionalization	Engineered Composite Insulation, Dead Front Doors	
Circuit Breaker Identification	Labels Viewable Through Polycarbonate Window	
Electrical Characteristics		
Input Voltage	120/208 V, 3-phase, 4-wire + Ground; 220/380 V, 3-Phase, 4-Wire + Ground; 230/400 V, 3-Phase, 4-Wire + Ground; 240/415 V, 3-Phase, 4-Wire + Ground; 277/480 V, 3-Phase, 4-Wire + Ground; 480 V, 3-Phase, 3-Wire + Ground	
Circuit Breaker Mounting Type	Fixed, Plug-In	
Frequency	50 Hz, 60 Hz	
Poles	3-pole, 4-pole	
Input Feeder Termination	Two-Hole, Compression Nema Hole Pattern; Single Mechanical; Dual Mechanical	
Neutral Rating	100%, 200%	
Number of Output CBs	42-Circuit	
Distribution	SafePanel® Distribution	
Power Quality Monitoring		
Power Quality Monitoring Technology	LayerZero DPQM (Distribution Power Quality Monitoring)	
Waveform Capture	Local Display, Remote Display via Web Browser	



All product specifications are subject to change without notice.



Series 70 eRPP-SL2 Slim Power Panel

# **Technical Specifications**

Operational Characteristics		
Cooling	Convection Cooling	
Cable Access	Top/Bottom	
Service Access	Front and Top Only Access	
IR Scan Port Type	INSIGHT IR® Portholes on Input	
Display Type	3.2" LCD with Membrane,	
Connectivity		
Meters	Local Display, Ethernet, Modbus/TCP, http via Web Browser (Non-Proprietary)	
Alarms	Local Display, Ethernet, Modbus/TCP, http via Web Browser (Non-Proprietary)	
Summary Alarm	Dry Contacts	
Waveforms	Local Display, Ethernet, http via Web Browser (Non-Proprietary)	
History/Event Log	Local Display, Ethernet, http via Web Browser (Non-Proprietary)	
Diagnostics	Local Display, Ethernet, http via Web Browser (Non-Proprietary)	
Time Synchronization	Network Time Protocol (NTP)	
Standards Conformance		
UL	ETL and cETL listed to UL 60950, UL 67	
CSA	CSA 22.2	



Learn more at www.LayerZero.com



LayerZero Power Systems, Inc. 1500 Danner Drive Aurora, OH 44202 U.S.A.

© 2023 LayerZero Power Systems, Inc.